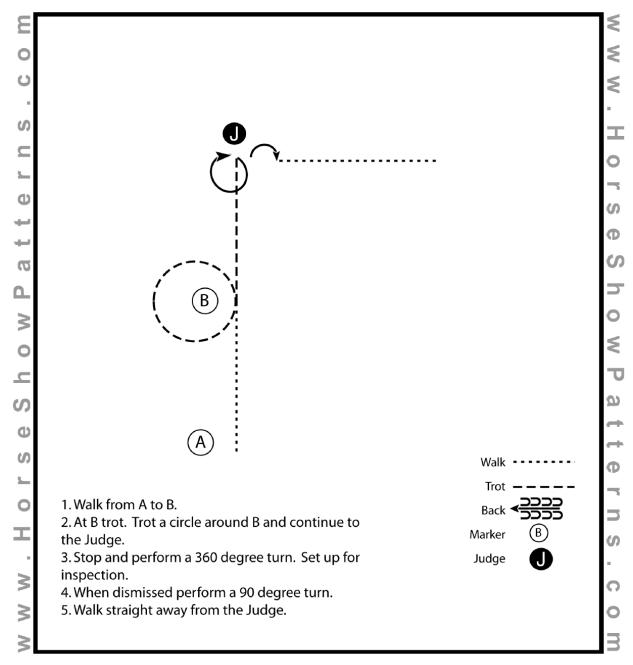


September 21, 2024

SHOWMANSHIP

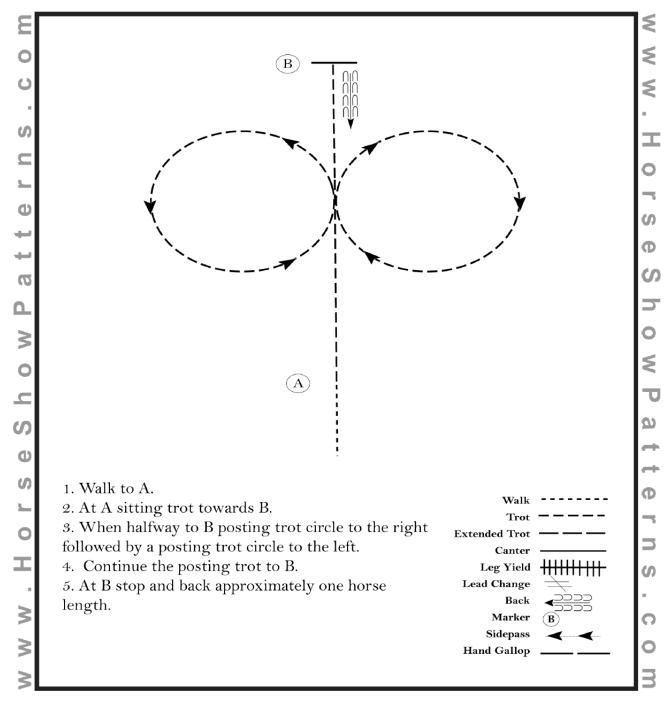


[S/2-8]



September 21, 2024

WALK/TROT HUNT SEAT EQUITATION

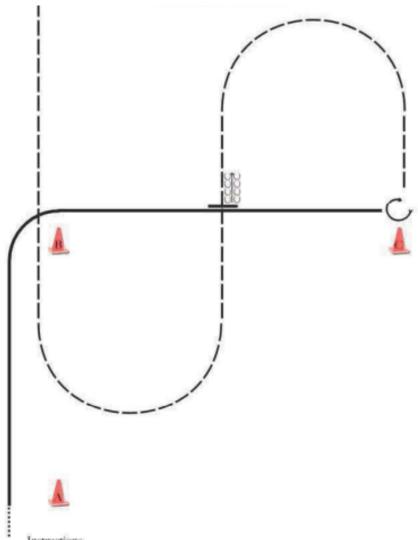


[HSE/WT-4]



September 21, 2024

HUNT SEAT EQUITATION



- Instructions

- Instructions

 i) Walk one horse length to A

 2) Begin on right lead

 3) Canter around B and continue to C

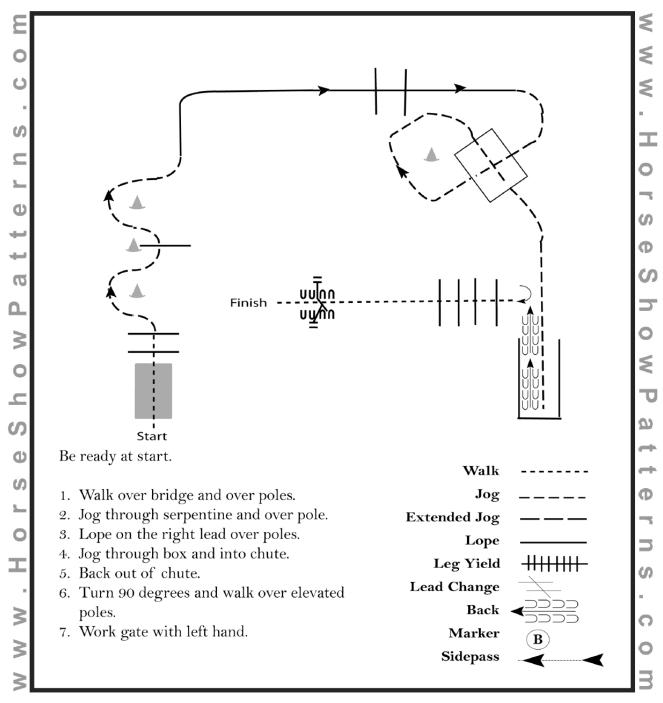
 4) At C. Halt and Perform a 270' forehand turn to the right
- 5) Posting trot right diagonal as shown 6) Halt between B and C and back one horse length
- 7) Resume the trot on the left diagonal
- 8) When beside B, exit at the sitting trot

Luttern Drovided by Ann Simons



September 21, 2024

ALL TRAIL *Walk/Jog Classes: Jog where Lope is indicated.

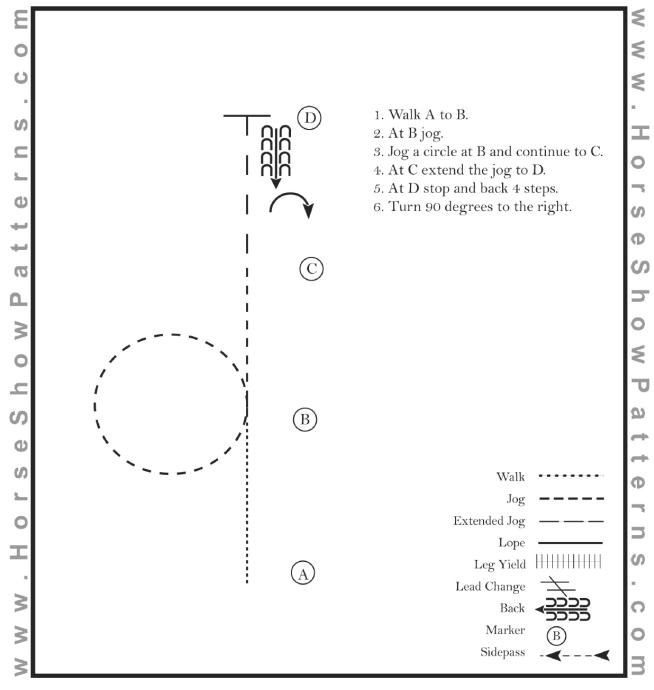


[T/1-6]



September 21, 2024

WALK/JOG HORSEMANSHIP

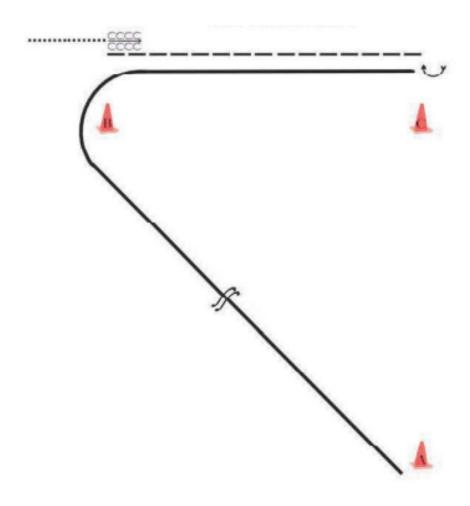


[WH/WT-11]



September 21, 2024

HORSEMANSHIP



Instructions

Be Ready at A

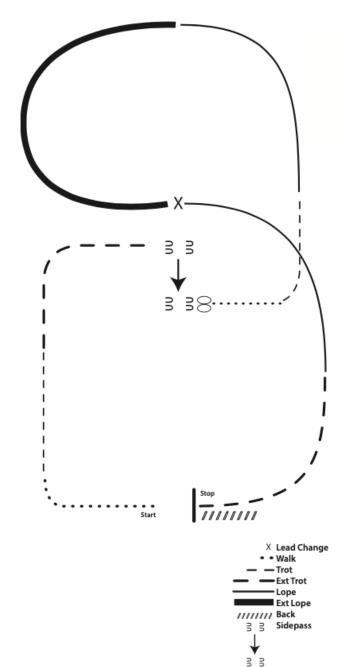
- 1) Lope left lead as shown
- 2) Simple lead change halfway between A and B
 3) Lope right lead around B and continue to C
 4) Stop and perform a 180° turn to the right
 5) Extended trot to B
 6) Stop and back 4 steps

- 7) Exit at a walk



September 21, 2024

RANCH RIDING

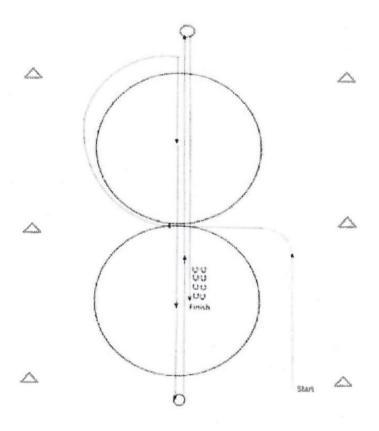


- 1. Walk to the left around corner of the arena
- 2. Trot
- 3. Extend alongside of the arena and around the corner to center
- 4. Stop, side pass right
- 5. 360 degree turn each direction (either way 1st)
- 6. Walk
- 7. Trot
- 8. Lope left lead
- 9. Extend the lope
- 10. Change leads (simple or flying)
- 11. Collect to the lope
- 12. Extend Trot
- 13. Stop and back



September 21, 2024

RANCH REINING



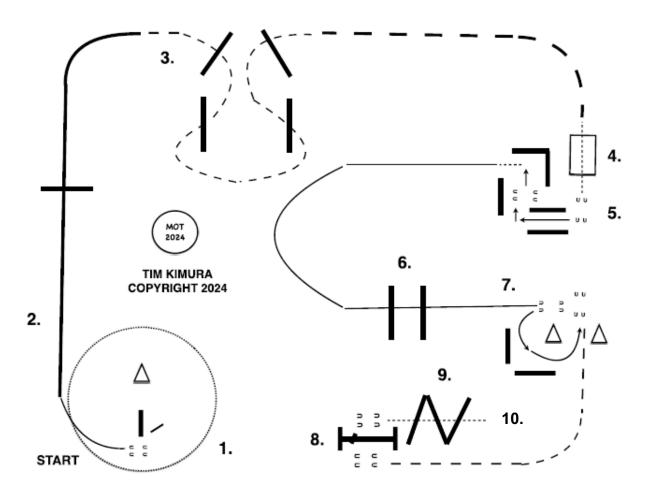
Trot to center of Arena, Stop. Start pattern facing towards Judge.

- 1. Beginning on the right lead Lope one circle to the right, Change Leads to the left.
- 2. Complete one circle to the left, Change leads to the right and go to the top of arena.
- 3. Run down center of arena past the end marker and come to stop.
- 4. Complete 1 1/2 spins to right
- 5. Run to the other end of the arena, past the end marker and come to a stop.
- 6. Complete 1 1/2 spins to the left.
- 7. Run past the center marker, stop, back 10 feet.
- 8. Hesitate to complete pattern.



September 21, 2024

RANCH TRAIL



- DRAG LOG OPTION WALK OR TROT AROUND MARKER, RETURN ROPE.
 YOUTH CARRY OBJECT AND TROT AROUND MARKER AND RETURN OBJECT.
- 2. LOPE ON THE RIGHT LEAD, THEN EXTEND THE LOPE OVER LOG.
- 3. BREAK TO THE TROT, TROT OVER LOGS.
- 4. EXTEND THE TROT TO BRIDGE, BREAK TO THE WALK AND WALK OVER BRIDGE.
- SIDE PASS RIGHT OVER LOG, SIDE PASS AROUND CORNER AND CONTINUE TO SIDE PASS RIGHT TO END OF GAP.
- 6. WALK FORWARD, THEN LOPE OVER LOGS LEFT LEAD.
- STOP BY MARKER, BACK A 3/4 TURN AND BACK BETWEEN MARKERS UNTIL HORSE'S FRONT LEG GET BEYOND THE GAP.
- 8. JOG UP TO GATE, WORK GATE.
- 9. WALK OVER LOGS.
- 10. DISMOUNT AND WALK OUT.